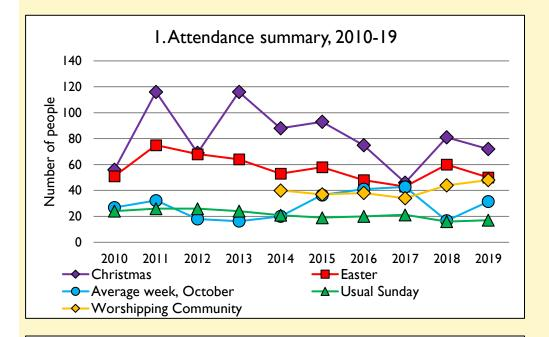
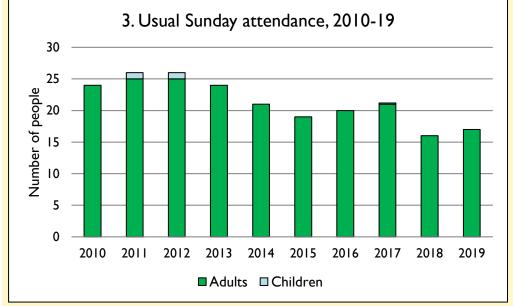
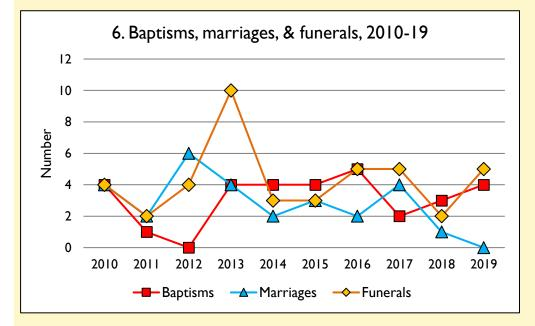
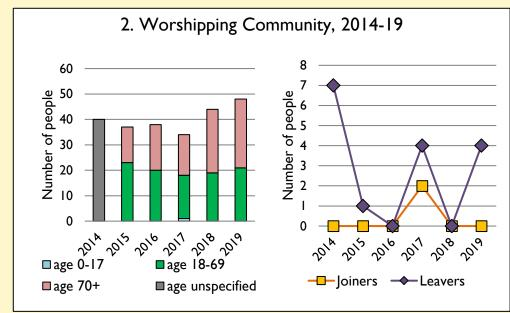
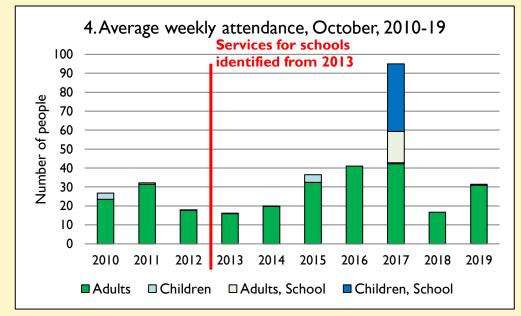
## Dashboard for the parish of Buxhall: St Mary in the Deanery of Stowmarket











7. Electoral roll, 2010-19 60 50 people 40 ъ<sup>30</sup> Number 20 10 0 2010 2011 2012 2013 2014 2015 2016 2017 2018 2019 **N.B Electoral roll** ■ Electoral roll renewal: 2013, 2019

14% 12% 10% rcentage 8% 6% Pel 4% 2% 0%

For more information, see:

Follow us on Twitter: @cofestats

Variations in attendance from year to year may be the result of changes in the number of churches that submitted returns, or changes in parish/benefice structure. Number of churches included in returns: 2010 1; 2011 1; 2012 1; 2013 1; 2014 1; 2015 1; 2016 1; 2017 1; 2018 1; 2019 1. Produced by the Research and Statistics Unit, Church House, Great Smith Street, London SWIP 3AZ. Date of production: 23/9/20. Every effort has been made to ensure that data are reliable. We would be pleased to be notified of any significant errors or omissions by email to statistics.unit@churchofengland.org

## Parish census and deprivation summary

Farish population (2018). 494			
	Parish	Diocese	National
% aged 0-17	23%	21%	21%
% aged 18-44	25%	33%	37%
% aged 45-64	33%	27%	25%
% aged 65 & over	19%	20%	۱6%
% Christian	<b>69</b> %	61%	59%
% non-Christian religion	0%	2%	<b>9</b> %

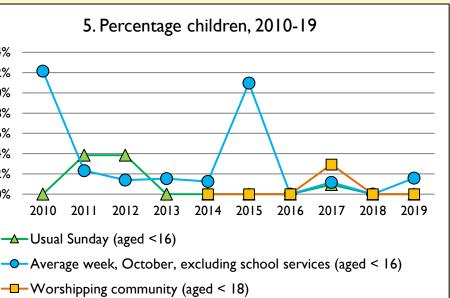
Parish population (2018): 494

Parish deprivation rank (IMD, 2019): 6833 (1=most deprived parish in the Church of England, 12,382=least deprived)

For more detailed census & deprivation info: see http://arcg.is/IRaS4CS https://www.churchofengland.org/researchandstats and http://www2.cuf.org.uk/poverty-england/poverty-map

## Number of churches in parish (2020): I

Parish code: 330120



This dashboard contains figures as submitted by churches currently in the parish Attendance statistics: taken from annual Statistics for Mission returns.

Average weekly attendance: attendance at Sunday and midweek church services & fresh expressions in October; Figs 1 & 5 do not include attendance at services for schools. Easter: Easter Eve & Easter Day; Christmas: Christmas Eve & Christmas Day. Baptisms: all baptisms & thanksgivings.

Marriages: marriages and services of prayer & dedication after civil marriages.

Funerals: those held in church & at crematoria/cemeteries.

Worshipping Community information has been collected from 2012 onwards.

**Census data:** taken from the 2011 national Census and the 2018 population update. Deprivation statistics: IMD taken from the English Indices of Deprivation, published by the Ministry of Housing, Communities & Local Government, Sept 2019.

The above statistics have been mapped onto parish boundaries so are approximations.

https://www.churchofengland.org/researchandstats

THE CHURCH OF ENGLAND **Research and Statistics**