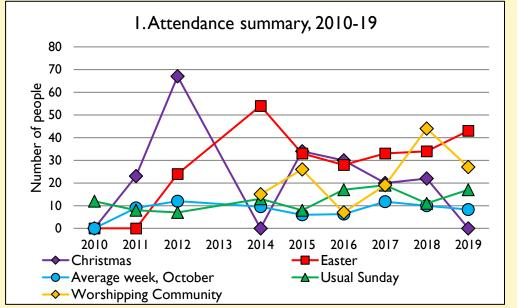
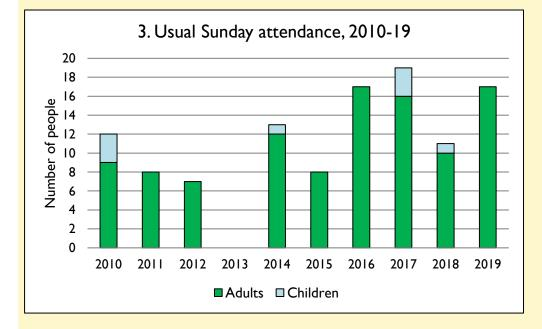
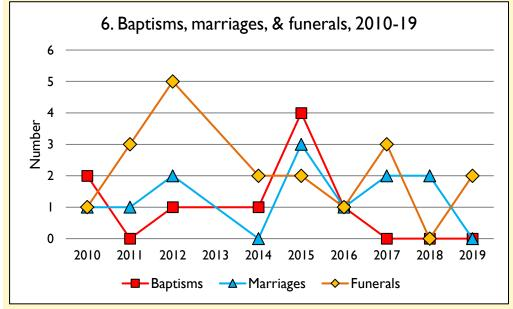
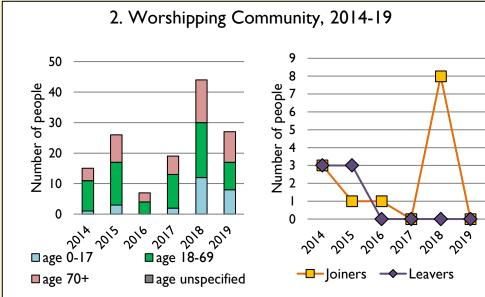
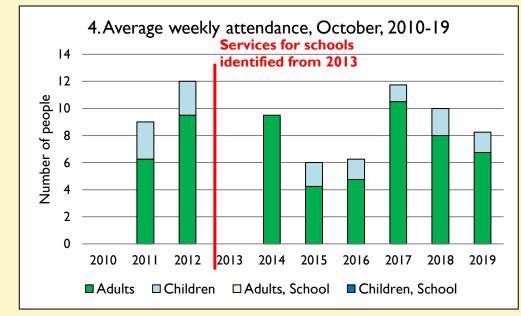
Dashboard for the parish of Tuddenham with Cavenham, Herringswell and Red Lodge in the Deanery of MILDENHALL Parish census and deprivation summary Parish population (2018): 6523

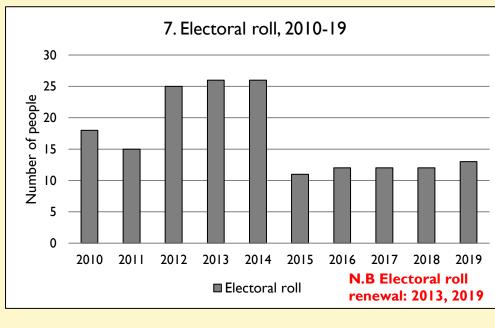




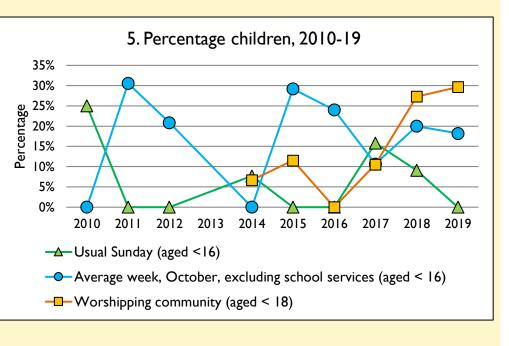








For more detailed census & deprivation info: see http://arcg.is/IRaS4CS https://www.churchofengland.org/researchandstats and http://www2.cuf.org.uk/poverty-england/poverty-map Number of churches in parish (2020): 3 Parish code: 330279



Attendance statistics: taken from annual Statistics for Mission returns. Average weekly attendance: attendance at Sunday and midweek church services & fresh expressions in October; Figs 1 & 5 do not include attendance at services for schools. Easter: Easter Eve & Easter Day; Christmas: Christmas Eve & Christmas Day. Baptisms: all baptisms & thanksgivings.

For more information, see:

Variations in attendance from year to year may be the result of changes in the number of churches that submitted returns, or changes in parish/benefice structure. Number of churches included in returns: 2010 1; 2011 3; 2012 3; 2013 0; 2014 2; 2015 3; 2016 2; 2017 3; 2018 2; 2019 2. Produced by the Research and Statistics Unit, Church House, Great Smith Street, London SWIP 3AZ. Date of production: 23/9/20. Every effort has been made to ensure that data are reliable. We would be pleased to be notified of any significant errors or omissions by email to statistics.unit@churchofengland.org

Follow us on Twitter: @cofestats

Parish population (2018): 6523			
	Parish	Diocese	National
% aged 0-17	25%	21%	21%
% aged 18-44	49%	33%	37%
% aged 45-64	19%	27%	25%
% aged 65 & over	7%	20%	۱6%
% Christian	63%	61%	59%
% non-Christian religion	۱%	2%	9 %

Parish deprivation rank (IMD, 2019): 8606

(1=most deprived parish in the Church of England, 12,382=least deprived)

This dashboard contains figures as submitted by churches currently in the parish

Marriages: marriages and services of prayer & dedication after civil marriages. Funerals: those held in church & at crematoria/cemeteries.

Worshipping Community information has been collected from 2012 onwards.

Census data: taken from the 2011 national Census and the 2018 population update. Deprivation statistics: IMD taken from the English Indices of Deprivation, published by the Ministry of Housing, Communities & Local Government, Sept 2019.

The above statistics have been mapped onto parish boundaries so are approximations.

https://www.churchofengland.org/researchandstats

THE CHURCH **OF ENGLAND Research and Statistics**