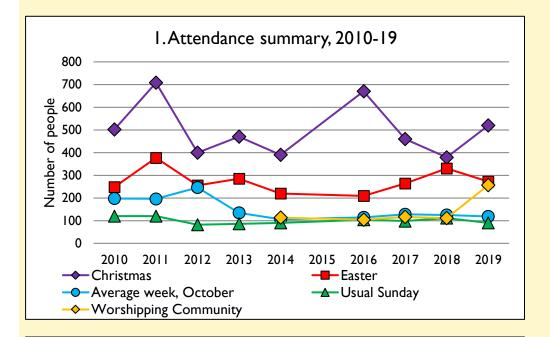
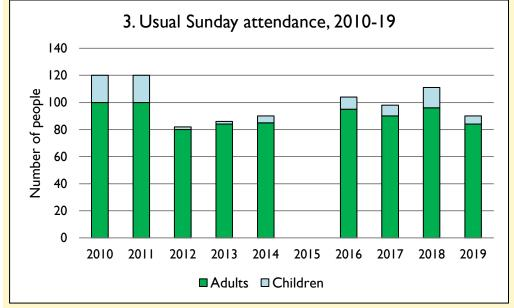
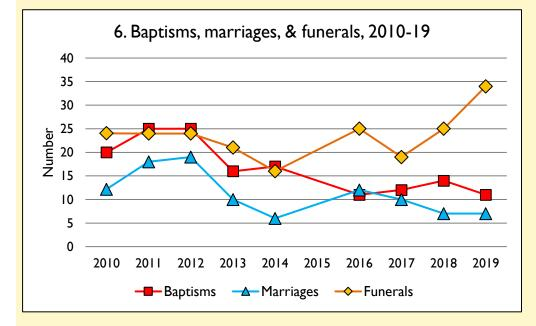
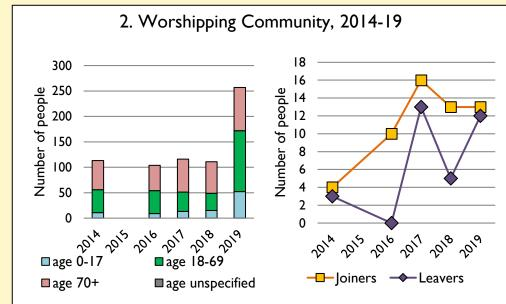
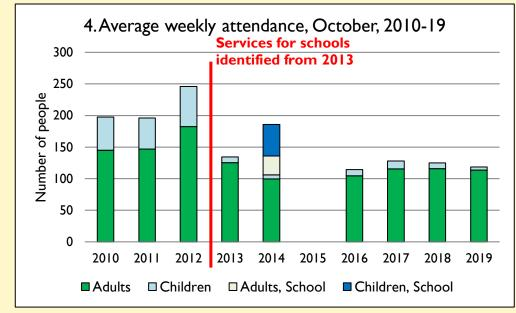
## Dashboard for the parish of Long Melford in the Deanery of SUDBURY

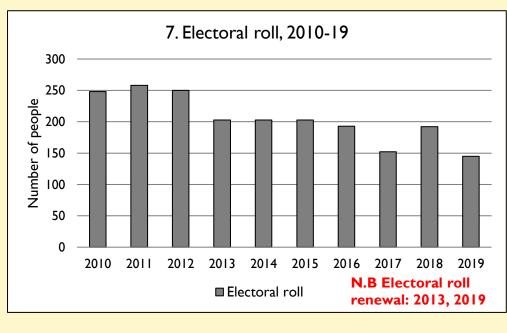




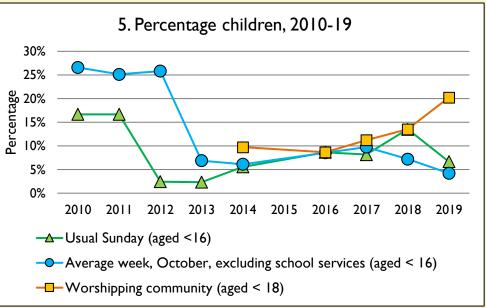








(I=r nore det /www.ch tp://www ber of cl



This dashboard Attendance st Average weekly expressions in C Easter: Easter E Baptisms: all bap Marriages: marr Funerals: those Worshipping Co Census data: Deprivation s by the Ministry

Variations in attendance from year to year may be the result of changes in the number of churches that submitted returns, or changes in parish/benefice structure. **Number of churches included in returns: 2010 2; 2011 2; 2012 2; 2013 1; 2014 2; 2015 0; 2016 2; 2017 2; 2018 2; 2019 2.** Produced by the Research and Statistics Unit, Church House, Great Smith Street, London SWIP 3AZ. Date of production: 23/9/20.

Every effort has been made to ensure that data are reliable. We would be pleased to be notified of any significant errors or omissions by email to statistics.unit@churchofengland.org

## Parish census and deprivation summary

Farish po	Spulation (2016): 5500		
	Parish	Diocese	National
% aged 0-17	16%	21%	21%
% aged 18-44	26%	33%	37%
% aged 45-64	31%	27%	25%
% aged 65 & over	27%	20%	۱6%
% Christian	66%	61%	59%
% non-Christian religion	۱%	2%	<b>9</b> %

Parish population (2018): 3500

Parish deprivation rank (IMD, 2019): 7404 (1=most deprived parish in the Church of England, 12,382=least deprived)

**For more detailed census & deprivation info:** see http://arcg.is/IRaS4CS https://www.churchofengland.org/researchandstats and http://www2.cuf.org.uk/poverty-england/poverty-map

## Number of churches in parish (2020): 2

Parish code: 330296

This dashboard contains figures as submitted by churches currently in the parish **Attendance statistics:** taken from annual Statistics for Mission returns.

Average weekly attendance: attendance at Sunday and midweek church services & fresh expressions in October; Figs I & 5 do not include attendance at services for schools. Easter: Easter Eve & Easter Day; Christmas: Christmas Eve & Christmas Day. Baptisms: all baptisms & thanksgivings.

Marriages: marriages and services of prayer & dedication after civil marriages.

Funerals: those held in church & at crematoria/cemeteries.

Worshipping Community information has been collected from 2012 onwards.

**Census data:** taken from the 2011 national Census and the 2018 population update. **Deprivation statistics:** IMD taken from the English Indices of Deprivation, published by the Ministry of Housing, Communities & Local Government, Sept 2019.

The above statistics have been mapped onto parish boundaries so are approximations. For more information, see:

https://www.churchofengland.org/researchandstats

Follow us on Twitter: @cofestats THE CHURCH OF ENGLAND Research and Statistics