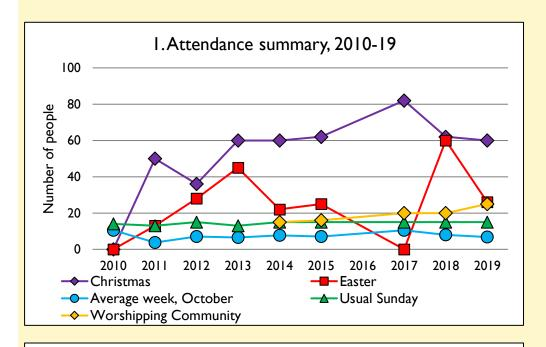
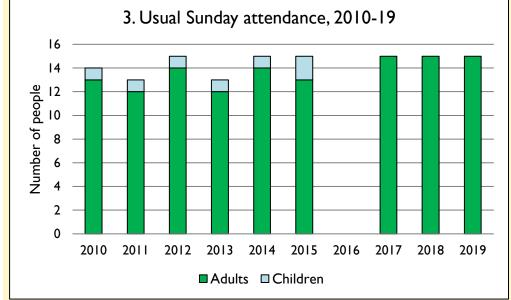
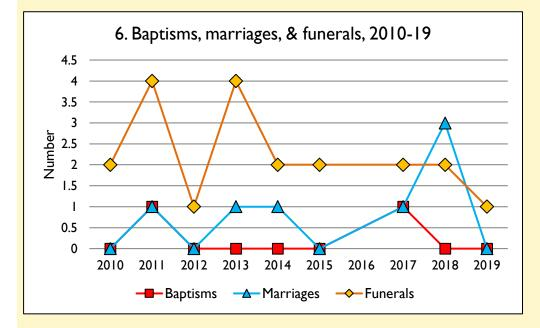
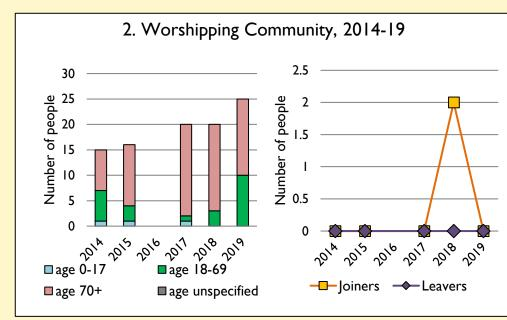
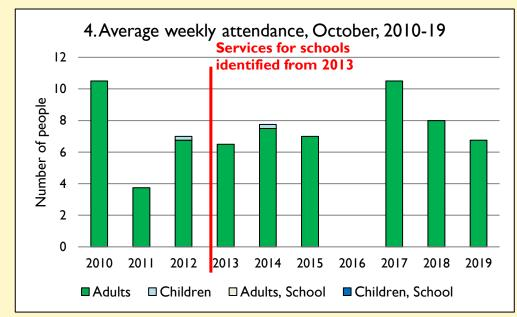
## Dashboard for the parish of Middleton cum Fordley: Holy Trinity in the Deanery of SAXMUNDHAM

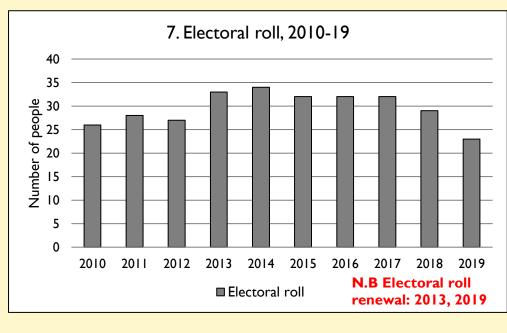








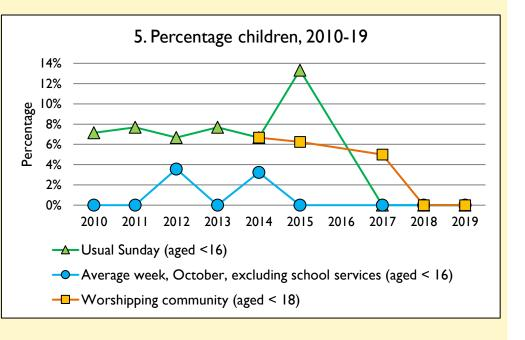






Parish deprivation rank (IMD, 2019): 4881 (1=most deprived parish in the Church of England, 12,382=least deprived)

For more detailed census & deprivation info: see http://arcg.is/IRaS4CS https://www.churchofengland.org/researchandstats and http://www2.cuf.org.uk/poverty-england/poverty-map Number of churches in parish (2020): I Parish code: 330475



For more information, see:

Variations in attendance from year to year may be the result of changes in the number of churches that submitted returns, or changes in parish/benefice structure. Number of churches included in returns: 2010 1; 2011 1; 2012 1; 2013 1; 2014 1; 2015 1; 2016 0; 2017 1; 2018 1; 2019 1. Produced by the Research and Statistics Unit, Church House, Great Smith Street, London SWIP 3AZ. Date of production: 23/9/20. Every effort has been made to ensure that data are reliable. We would be pleased to be notified of any significant errors or omissions by email to statistics.unit@churchofengland.org



## Parish census and deprivation summary

| Farisii population (2018). 371 |        |         |            |
|--------------------------------|--------|---------|------------|
|                                | Parish | Diocese | National   |
| % aged 0-17                    | 12%    | 21%     | 21%        |
| % aged 18-44                   | 12%    | 33%     | 37%        |
| % aged 45-64                   | 38%    | 27%     | 25%        |
| % aged 65 & over               | 38%    | 20%     | ۱6%        |
| % Christian                    | 63%    | 61%     | 59%        |
| % non-Christian religion       | ۱%     | 2%      | <b>9</b> % |

Parish population (2018): 371

This dashboard contains figures as submitted by churches currently in the parish Attendance statistics: taken from annual Statistics for Mission returns.

Average weekly attendance: attendance at Sunday and midweek church services & fresh expressions in October; Figs 1 & 5 do not include attendance at services for schools. Easter: Easter Eve & Easter Day; Christmas: Christmas Eve & Christmas Day. Baptisms: all baptisms & thanksgivings.

Marriages: marriages and services of prayer & dedication after civil marriages.

Funerals: those held in church & at crematoria/cemeteries.

Worshipping Community information has been collected from 2012 onwards.

**Census data:** taken from the 2011 national Census and the 2018 population update. Deprivation statistics: IMD taken from the English Indices of Deprivation, published by the Ministry of Housing, Communities & Local Government, Sept 2019.

The above statistics have been mapped onto parish boundaries so are approximations.

https://www.churchofengland.org/researchandstats

Follow us on Twitter: @cofestats

THE CHURCH **OF ENGLAND Research and Statistics**